## Lighting design service available




## **COLOUR TEMPERATURE SELECTABLE FITTINGS**

## **DESIGNED FOR SIMPLE AND SPEEDY INSTALLATION**



**STEP 1** Remove diffuser




**STEP 5** Connect plug between gear tray & base




**STEP 6** Fix and secure gear tray in place




**STEP 3** Fix base to mounting surface



**PUSH-FIT TERMINALS** For quick connection





**STEP 8** Twist lock diffuser in place