Switch 1 = 750W Switch 2 = 1.25kW Combined = 2kW

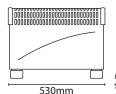


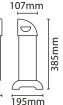


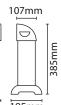
- Metal construction
- Illuminated control switches
- 3 heat settings: 750W, 1.25kW, 2kW
- Fitted with 1.5m flex and 10A BS1363 moulded plug
- Fully adjustable thermostat
- Over heat protection
- Built in carry handles

NOTE: as with all portable heating appliances - this product is only suitable for well insulated spaces or occasional use

	Code	Version	Colour	Wattage	IP Rating	MOM / OPQ	
	CONVHTSTD	Standard	White	2kW	IP20	1/1	
	CONVHTTIM	24 Hour Timer					









DO NOT COVER



CONVHTTIM